# MainStay MacKay New York Tax Free Opportunities Fund<sup>†</sup>

A: MNOAX | C: MNOCX | I: MNOIX | R6: MNODX | C2: MNOLX

# Active, dynamic approach to municipal investing

Seeks: Current income exempt from federal and New York state and, in some cases, New York local income taxes.

Morningstar Category: Muni New York Long

Benchmark: Bloomberg New York Municipal Bond Index<sup>5</sup>

#### Relative value strategy

The team relies on credit analysis, yield curve positioning, and sector rotation to uncover compelling opportunities.

### Focus on risk management

The team emphasizes risk management and does not employ leverage or make interest rate bets.

#### Tenured team

The co-heads have worked together since 1993 and leverage their long-term relationships with municipal dealers to help drive success.

#### Average Annual Total Returns<sup>1,2</sup> (%)

Average Annual Total Returns <sup>1,2</sup> (%) SI = Since Inception						nception		
		QTR	YTD	1 Yr	3 Yrs	5 Yrs	10 Yrs	SI
Class A	(NAV)	0.18	0.18	4.57	-0.72	1.39	3.12	3.06
	(max.3.0% load)	-2.83	-2.83	1.43	-2.23	0.46	2.65	2.66
Class I	(no load)	0.34	0.34	4.93	-0.43	1.67	3.39	3.33
Bloomberg New York Municipal Bond Index		-0.73	-0.73	3.21	-0.26	1.48	2.56	_
Morningstar Category Average		0.02	0.02	4.23	-0.72	1.27	2.54	

Inception Date: Class A: 05/14/2012; Class I: 05/14/2012

# Morningstar Ratings<sup>4</sup>

as of 03/31/24

All data as of 03/31/24



Overall Morningstar Rating™ based on the risk-adjusted returns from among 81 Muni New York Long funds.

		Stars	# of Funds
Class A	3 Yr	3	81
	5 Yr	3	75
	10 Yr	4	64
Class I	3 Yr	4	81
	5 Yr	5	75
	10 Yr	5	64

## Fund Statistics<sup>3</sup>

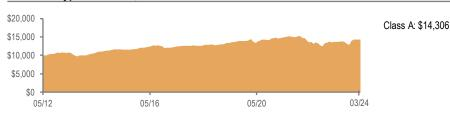
Fund Inception		5/14/12
Total Net Assets (all classes)		\$1.2 B
Distribution Frequency		Monthly*
Number of Holdings		415
Annual Turnover Rate (%)		69
*Accrued daily.		
	Fund	Benchmark
		20110111110111
Avg. Price (\$)	99.2	103.2
Avg. Price (\$) Effective Maturity	99.2 17.3 Yrs	
- (.,		103.2
Effective Maturity	17.3 Yrs	103.2 14.8 Yrs

Sharpe Ratio (3yr)	-0.36	-0.36
Yields and Distributions	Class A	Class I
SEC 30-Day Yield	3.18	3.58
Unsubsidized 30-Day Yield	3.17	3.57
Tax-Equivalent Yield (55.6% rate)	7.16	8.06
Last Distribution: Mar 2024 (\$)	0.0294	0.0315

SEC 30-Day Yield is based on net investment income for the 30-day period ended 03/31/24 divided by the offering price per share on that date. Yields for other share classes will vary. Unsubsidized 30-Day Yield reflects what the yield would have been without the effect of waivers and/or reimbursements.

Tax Equivalent Yield assumes the maximum regular federal income tax rate (including Medicare tax in effect December 2015), New York state and City tax rates. Tax rates are subject to changes. Tax treatment of Fund distributions vary; investors should consult a tax advisor to determine if the Fund is appropriate for them.

# Growth of Hypothetical \$10,000 Investment at NAV



Calendar Year Returns (%)							(Fund	l perforn	nance a	t NAV)
	2023	2022	2021	2020	2019	2018	2017	2016	2015	2014
Class A	7.31	-12.34	3.69	5.12	7.45	1.91	5.56	0.27	4.47	15.12
Class I	7.46	-12.02	3.95	5.38	7.72	2.17	5.83	0.52	4.73	15.41
Bloomberg New York Municipal Bond Index	7.32	-8.94	1.87	4.56	7.12	1.04	5.09	0.39	3.44	8.60
Morningstar Category Average	7.45	-12.05	3.06	4.55	7.81	1.10	4.48	0.57	3.12	10.69
Fund Expenses (%)	Α	С	1	R6	C2					
Total Annual Fund Operating Expenses	0.76	1.03	0.51	0.48	1.18					
Net (After Waivers/Reimbursements)	0.75	1 02	0.50	0.48	1 17					

Returns represent past performance which is no guarantee of future results. Current performance may be lower or higher. Investment return and principal value will fluctuate, and shares, when redeemed, may be worth more or less than their original cost. Performance reflects a contractual fee waiver and/or expense limitation agreement in effect through 2/28/25, without which total returns may have been lower. This agreement renews automatically for one-year terms unless written notice is provided prior to the start of the next term or upon approval of the Board. No initial sales charge applies on investments of \$250,000 or more (and certain other qualified purchases). However, a contingent deferred sales charge of 1.00% may be imposed on certain redemptions made within 18 months of the date of purchase on shares that were purchased without an initial sales charge. Visit www.newyorklifeinvestments.com for the most recent month-end performance. Expenses stated are as of the fund's most recent prospectus.

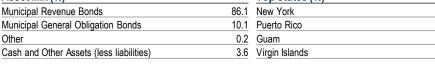
†The Fund is available for sale to CA, CT, DE, FL, MA, NJ, NY, and VT residents only. New York Life Investments, New York Life Insurance Company, and it's affiliates and representatives do not provide legal, tax, or accounting advice. Please consult your own legal and tax advisors.

Not FDIC/NCUA Insured | Not a Deposit | May Lose Value | No Bank Guarantee | Not Insured by Any Government Agency

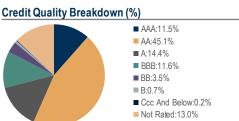


# MainStay MacKay New York Tax Free Opportunities Fund

# Asset Mix (%) Municipal Revenue Bonds Municipal General Obligation Bonds







Percentages are based on fixed-income securities held in the Fund's investment portfolio and exclude any equity or convertible securities and cash or cash equivalents. Ratings apply to the underlying portfolio of debt securities held by the Fund and are rated by an independent rating agency, such as Standard and Poor's, Moody's, and/or Fitch. If ratings are provided by the rating agencies, but differ, the higher rating will be utilized. If only one rating is provided, the available rating will be utilized. Securities that are unrated by the rating agencies are reflected as such in the breakdown. Unrated securities do not necessarily indicate low quality. S&P rates borrowers on a scale from AAA to D. AAA through BBB represent investment grade, while BB through D represent non-investment grade.

Top Holdings (%)	
New York N Y City Transitional Fin Auth Rev 5.0%, due 11/01/2036	1.8
New York N Y City Mun Wtr Fin Auth Wtr & Swr Sysrev 5.25%, due 06/15/2052	1.6
Puerto Rico Sales Tax Fing Corp Sales Tax Rev 4.784%, due 07/01/2058	1.5
Nuveen New York Amt-free Mun Income Fd Var, due 05/01/2047	1.2
Battery Pk City Auth N Y Rev 5.0%, due 11/01/2053	1.1
Oswego N Y City Sch Dist 4.75%, due 07/19/2024	1.0
Matching Fd Spl Purp Securitization Corp Virginis 5.0%, due 10/01/2039	1.0
Triborough Brdg & Tunl Auth N Y Sales Tax Rev 5.5%, due 05/15/2063	0.9
Triborough Brdg & Tunl Auth Ny Revs 5.5%, due 11/15/2057	0.9
Triborough Brdg & Tunl Auth N Y Payroll Mobilitytax 5.25%, due 11/15/2040	0.9
Portfolio data as of 03/31/24 Percentages based on total	al net

MACKAY SHIELDS Income and equity investment of related strategies.	experts offering a broad range
Robert DiMella, CFA Fund Manager since Inception Industry experience: 35 years	Frances Lewis Fund Manager since 2017 Industry experience: 33 years
Michael Petty Fund Manager since Inception Industry experience: 38 years	Michael Denlinger Fund Manager since Feb 2022 Industry experience: 10 years
Michael Perilli Fund Manager since Feb 2024 Industry experience: 15 years	

Subadvisor

#### **Before You Invest**

Before considering an investment in the Fund, you should understand that you could lose money.

Municipal bond risks include the ability of the issuer to repay the obligation, the relative lack of information about certain issuers, and the possibility of future tax and legislative changes, which could affect the market for and value of municipal securities. A portion of the Fund's income may be subject to state and local taxes or the alternative minimum tax. Income from municipal bond's held by the Fund could be declared taxable because of unfavorable changes in tax law, adverse interpretations by the Internal Revenue Service or state tax authorities, or noncompliant conduct of a bond issuer. High-yield municipal bonds may be subject to increased liquidity risk as compared to other high-yield debt securities. The Fund may invest in derivatives, which may increase the volatility of the Fund's NAV. Funds that invest in bonds are subject to interest-rate risk and can lose principal value when interest rates rise. Bonds are also subject to credit risk, in which the bond issuer may fail to pay interest and principal in a timely manner. Because the Fund invests primarily in municipal bonds issued by or on behalf of the State of New York and its political subdivisions, agencies, and instrumentalities, events in New York are likely to affect the Fund's investments and performance. These events may include fiscal or political policy changes, tax base erosion, and state constitutional limits on tax increases, budget deficits, and other financial difficulties. New York may experience financial difficulties due to the economic environment. Any deterioration of New Yorks fiscal situation and economic situation of its municipalities could cause greater volatility and increase the risk of investing in New York.

assets and may change daily.

1. Average annual total returns include the change in share price and reinvestment of dividends and capital gain distributions. Class I shares are generally only available to corporate and institutional investors. Class R shares are available only through corporate-sponsored retirement plans. 2. The Bloomberg New York Municipal Bond Index is a market value-weighted index of New York investment-grade, tax-exempt, fixed-rate municipal bonds with maturities of one year or more. Index results assume the reinvestment of all capital gain and dividend distributions. An investment cannot be made directly into an index. 3. Standard deviation measures how widely dispersed a fund's returns have been over a specified period of time. A high standard deviation indicates that the range is wide, implying greater potential for volatility. The Sharpe Ratio shown is calculated for the past 36-month period by dividing annualized excess returns by annualized standard deviation. The Annual Turnover Rate measures how quickly securities in the Fund are either bought or sold during the 12 months as of the most recent annual shareholder report. Effective Maturity is the average time to maturity of debt securities held in the portfolio, taking into consideration the possibility that the issuer may call the bond before its maturity date. Modified Duration is inversely related to the approximate percentage change in price for a given change in yield. Duration to Worst is the duration of a bond, issuer may call trie bond before its maturity date. **Modified Duration to Worst** is the duration of a bond, computed using the bond's nearest call date or maturity, whichever comes first. This measure ignores future cash flow fluctuations due to embedded optionality. **Average Price** is based on market value and is the market weighted average of all bonds held in the Fund's portfolio, including any zero coupon bonds. **4.** The Momingstar Rating ™ for funds, or "star rating", is calculated for managed products (including mutual funds, variable annuity and variable life subaccounts, exchange-traded funds, closed-end funds, and separate accounts) with at least a three-year history. Exchange-traded funds and open-ended mutual funds are considered a single population for comparative purposes. It is calculated based on a Morningstar Risk-Adjusted Return measure that accounts for variation in a managed product's monthly excess performance, placing more emphasis on downward variations and rewarding consistent performance (this does not include the effects of sales charges, loads, and redemption fees). The top 10% of products in each product category receive 5 stars, the next 22.5% receive 3 stars, the next 35% receive 3 stars, the next 35% receive 2 stars, and the bottom 10% receive 1 star. The Overall Momingstar Rating for a managed product of the performance of the performance for 36.50 months of the lotton 10% three variations. derived from a weighted average of the performance figures associated with its three-, five-, and 10-year (if applicable) Momingstar Rating metrics. The weights are: 100% three-year rating for 36-59 months of total returns, 60% five-year rating/40% three-year rating for 60-119 months of total returns, and 50% 10-year rating/20% five-year rating/20% three-year rating for 120 or more months of total returns. While the 10-year overall star rating formula seems to give the most weight to the 10-year period, the most recent three-year period actually has the greatest impact because it is included in all three rating periods. 5. The Bloomberg New York Municipal Bond Index is generally representative of the market sectors or types of investments in which the Fund invests.

© 2024 Momingstar, Inc. All rights reserved. The information contained herein: (1) is proprietary to Momingstar and/or its content providers; (2) may not be copied or distributed; and (3) is not warranted to be accurate, complete, or timely. Neither Momingstar nor its content providers are responsible for any damages or losses arising from any use of this information. Past performance is no guarantee of future results.

The Morningstar Medalist Rating in the summary expression of Morningstar's forward-looking analysis of investment strategies as offered via specific vehicles using a rating scale of Gold, Silver, Bronze, Neutral, and Negative. The Medalist Ratings indicate which investments Morningstar believes are likely to outperform a relevant index or peer group average on a risk-adjusted basis over time. Investment products are evaluated on three key pillars (People, Parent, and Process) which, when coupled with a fee assessment, forms the basis for Momingstar's conviction in those products' investment merits and determines the Medalist Rating they're assigned. Pillar ratings take the form of Low, Below Average, Average, Above Average, and High. Pillars may be evaluated via an analyst's qualitative assessment (either directly to a vehicle the analyst covers or indirectly when the pillar ratings of a covered vehicle are mapped to a related uncovered vehicle) or using algorithmic techniques. Vehicles are sorted by their expected performance into rating groups defined by their Momingstar Category and their active or passive status. When analysts directly cover a vehicle, they assign the three pillar ratings based on their qualitative assessment, subject to the oversight of the Analyst Rating Committee, and monitor and reevaluate them at least every 14 months. When the vehicles are covered either indirectly by analysts or by algorithm, the ratings are assigned monthly. For more detailed information about these ratings, including their methodology, please go to global morningstar.com/managerdisclosures/.

The Morningstar Medalist Ratings are not statements of fact, nor are they credit or risk ratings. The Morningstar Medalist Rating (i) should not be used as the sole basis in evaluating an investment product, (ii) involves unknown risks and uncertainties which may cause expectations not to occur or to differ significantly from what was expected, (iii) are not guaranteed to be based on complete or accurate assumptions or models when determined algorithmically, (iv) involve the risk that the return target will not be met due to such things as unforeseen changes in management, technology, economic development, interest rate development, operating and/or material costs, competitive pressure, supervisory law, exchange rate, tax rates, exchange rate changes, and/or changes in political and social conditions, and (v) should not be considered an offer or solicitation to buy or sell the investment product. A change in the fundamental factors underlying the Morningstar Medallist Rating can mean that the rating is subsequently no longer

For more information about MainStay Funds®, call 888-474-7725 for a prospectus or summary prospectus. Investors are asked to consider the investment objectives, risks, and charges and expenses of the investment carefully before investing. The prospectus or summary prospectus contains this and other information about the investment company. Please read the prospectus or summary prospectus carefully before investing.

New York Life Investment Management LLC engages the services of federally registered advisors. MacKay Shields LLC is an affiliate of New York Life Investment Management.

New York Life Investments, New York Life Insurance Company, and its affiliates and representatives do not provide legal, tax, or accounting advice. Please consult your own legal and tax advisors. "New York Life Investments" is both a service mark, and the common trade name, of certain investment advisors affiliated with New York Life Insurance Company. The MainStay Funds<sup>®</sup> are managed by New York Life Investment Management LLC and distributed by NYLIFE Distributors LLC, 30 Hudson Street, Jersey City, NJ 07302, a wholly owned subsidiary of New York Life Insurance Company. NYLIFE Distributors LLC is a Member FINRA/SIPC.